

Qur-aan (Tarteel) Classes by Waziri saahab


Lesson-7



يَارَبَّ فَاطِمَة نَاطِمَة فَاطِمَة الْمِحَقِّ فَاطِمَة اللَّهِ فَاطِمَة اللَّهُ فَالْطِمَة اللَّهُ فَاطِمَة اللَّهُ فَالْطِمَة اللَّهُ فَاطِمَة اللَّهُ فَالْطِمَة اللَّهُ فَا اللَّهُ فَالْطِمَة اللَّهُ فَالْطِمَة اللَّهُ فَالْطِمَة اللَّهُ فَا اللَّهُ فَالْطُمِنْ اللَّهُ فَالْطِمَة اللَّهُ وَاللَّهُ فَالْطُمِنْ اللَّهُ فَالْطُمِنْ اللَّالِي فَالْمُلُولُ اللَّهُ فَالْطُمِنْ اللَّهُ فَالْطُمِنْ اللَّهُ فَالْمُلْمُ اللَّهُ فَالْمُلْمُ اللَّهُ الْمُلْمُ اللَّهُ الْمُلْمُ اللَّهُ الْمُنْ اللَّهُ الْمُنْ اللَّهُ الْمُلْمُ اللَّهُ الْمُنْ الْمُنْ الْمُلْمُ اللَّهُ الْمُنْ اللَّهُ الْمُلْمُ اللَّهُ الْمُنْ اللَّهُ الْمُنْ الْمُنْ الْمُنْ الْمُنْ الْمُنْ الْمُنْ الْم بِظُهُوْرِ الْحُجَّة ۞

O Lord of Fatimah (sa), for the sake of Fatimah (sa), soothe the heart of Fatimah (sa), by the reappearance of Imam-e-Zamaanah (afs)

> The Book is available on www.alischool.org







اللَّهُمَّ كُنْ لِّوَلِيِّكَ الْحُجَّةِ بْنِ الْحَسَن صَلَوَا ثُكَ عَلَيْهِ وَ عَلَى آبَائِمِ فَىٰ هٰذِهِ السَّاعَةِ وَ فِيْ كُلِّ سَاعَةٍ ۞ وَلِيًّا وَّ حَافِظًا و قَائِدًا وَّ نَاصِرًا و قَ دَلِيْلاً وَّ عَيْنًا ٥ حَتَّى تُسْكِتُ أَرْ ضَكَ طَوْعًا ۞ وَتُمَتِّعَهُ فِيْهَا طَوِيْلاً ۞

اللَّهُمَّ صَلِّ عَلَىٰ مُحَمَّدٍ وَّ اللَّهُمَّ مَكَمَّدٍ وَّ عَجِّلْ فَرَجَهُمْ



Mission of ALI School



And I [Allah (swt)] have not created the jinn and the men except that they should worship [serve] Me. [Qur-aan>51:56]

The purpose of our creation is to worship Allah (swt); and Rasool-Allah (sawa) said: The best worship is gaining the understanding of the Deen [Religion, Islam].

ALI School is a humble effort of the PTSS in fulfilling the Hadees of Rasool-Allah (sawa)



To Understand Deen [Islam]

Rasool-Allah's (Prophet Muhammad) said:

"I am about to answer the call (of death). Verily, I leave behind two precious things (thaqalayn) amongst you: the Book of Allah (Qur-aan) and my Ahlul-Bayt. Verily, the two will never separate until they come back to me by the side of the Pond."

We need to stay connected with both – Qur-aan & Ahlul-Bayt

Basic Tarteel Curriculum


- 1. Introduction
 - a) Our responsibilities towards Qur-aan
 - b) At least 3 basic aadaab of tilaawat-e-Qur-aan
 - c) Definition of Tarteel
- 2. Arabic Alphabets & Vowels
 - a) Arabic Alphabets (characters)
 - b) Arabic Vowels & names of characters with the vowels
- 3. Division-I & II
- 4. Division-III, Groups 1-5
- 5. Division-III, Groups 6-10
- 6. Ghunnah
- 7. Four Pillars of Tajweed
 - a) Ikhfa b)
- b) Izhaar
 - c) Idghaam d) Iqlaab (Qalb)

- 8. Examples of Lessons 6 & 7
- 9. Rules of Meem Saakin
 - a) Ikhfa Meem Saakin
 - b) Izhaar Meem Saakin
 - c) Idhgaam Meem Saakin
- 10. Qalalal & Huroof.al.Isti'ala
- 11. Thick & Thin Laam:
- 12. Thick & Thin Raa:
- 13. Madd:
- 14. Rules for stopping
 - a) Sign of Meem
 - b) Sign of Laam-Alif
 - c) 3 dots
 - d) Sakta



♦ ALI School Tarteel website

Qur-aan (Tarteel) Lessons by Hurmat Ali Waziri saahab







Ghunnah Examples

يَا يُهَاالَّذِيْنَ ئَامَنُوْا صَلُّوْا عَلَيْهِ وَ سَلِّمُوْا نَسْ

لَّ عَلَىٰ مُحَمَّدٍ وَ ال مُحَمَّدٍ وَ عَجِلْ فَرَجَهُمْ

🕨 ALI School 🤗 Janaab Hurmat Ali Waziri saahab





The Rules of Noon Saakin and Tanween

- Noon Saakin means a Noon with a Jazm/Sukoon on it.
- Tanween means two Fatha (Nasb), two Kasra (Jar), and two Dhamma (Raf)
- There are four rules related to Noon Saakin and Tanween.
- In all of the rules, you must look at the letter after the Noon Saakin or Tanween to determine which rule to follow.
- Ghunna is whenever a Shadda appears on Noon or Meem, one must vibrate the sound through the nose.

The Four Pillars of Tajweed

- a) Ikhfa
- b) Izhaar
- c) Idhghaam
- d) Iqlaab (Qalb)



a) Ikhfa

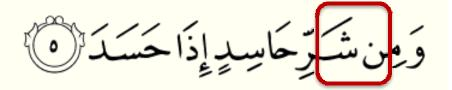
- Ikhfa means to slightly "hide" the "N" sound of the Noon Saakin and Tanween, bring the shadow of the letter, vibrate in the nose, and lengthen it slightly, i.e. perform Ghunna.
- There are 15 letters of Ikhfa, they are:

Whenever any of these fifteen letters appear after Noon Saakin or Tanween, Ikhfa will be done.





a) Ikhfa -- Examples



مِن شُكُ الْوَسُواسِ الْخُنَاسِ



مِّن کُلِّ أُمْرٍ (٤)

وَالْعَصْرِ ﴿١﴾ إِنَّ الْإِنسَانَ لَفِي خُسْرٍ ﴿٢﴾





b) Izhaar

- Izhaar means to pronounce the "N" sound of the noon saakin or tanween clearly WITHOUT stretching it.
- 🌣 The huroof al-halaqiyya ٱلْحَلَقِيَّةُ, Guttural Letters, letters that are pronounced from the throat, Division III, Group 2; are:

When the noon saakin or tanween is followed by any of the Huroof al-Halaqiyya, Izhaar will take place.







b) Izhaar -- Examples

c) Idghaam (Naaqis)

- Idghaam means to combine or merge the "N" sound of the Noon or tanween with the following letter.
- If after the Noon Saakin or Tanween any of the letters of يرملون (Yaa, Raa, Meem, Laam, Waaw, Noon) appear, idghaam will be done.
- In four letters, يومن (Yaa, Waaw, Meem, Noon) Idghaam will be WITH Ghunna, called Idghaam Naaqis.





c) Idghaam (Naaqis) – Examples w/Ghunna



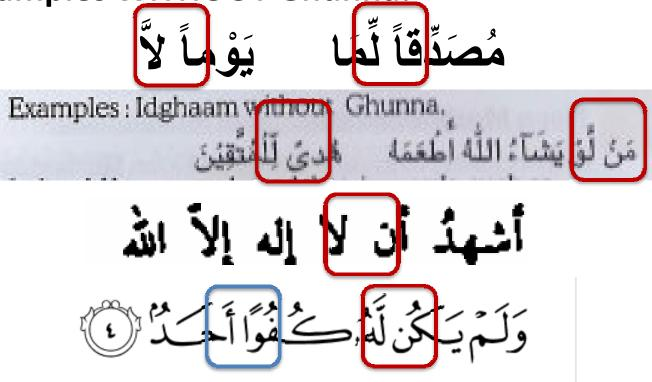




c) Idghaam (Kaamil)

In the two letters, うり (Laam and Raa), <u>Idghaam</u> will be without Ghunna, called Idghaam Kaamil.

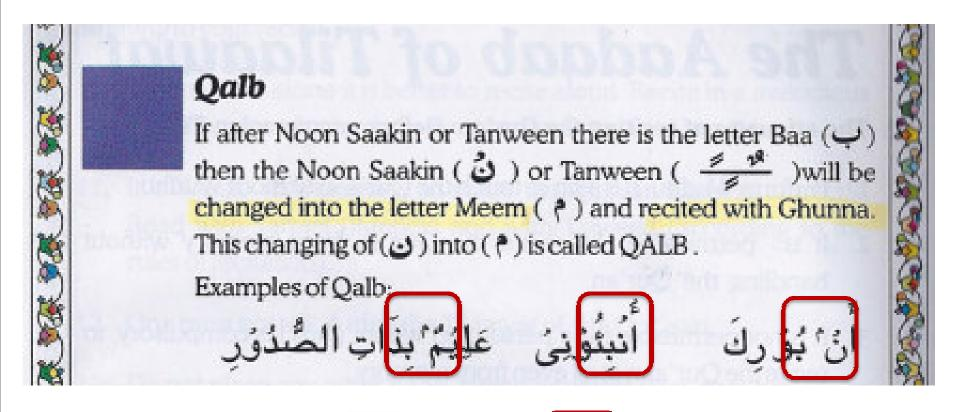
Examples WITHOUT Ghunna:



d) Iqlaab (Qalb)

- Iqlaab means to change the sound of a Noon Saakin or tanween ("N" sound) into a meem. The sound will also be stretched into a Ghunna. Usually there is a little meem to signify this change.
- If there is a letter BAA after the Noon Saakin or Tanween, Iqlaab will take place.

d) Iqlaab -- Examples









🕨 ALI School 🤗 Janaab Hurmat Ali Waziri saahab



TEXT SIZE 🛑 🖨

سورةالفلق - (The Daybreak)



Examples

1 to top

to top

to top

to top

1 to top





Surah-e-Fatiha

Please recite Surah-e-Fatiha for: Marhoomeen of Waziri family, and the Marhoomeen of:

all the Muhibbaan-e-Ahlul Bayt, the attendees of the program, the sponsor(s) of the program, and the publishers of this presentation.

www.alischool.org

For questions, comments & more information please contact: Hawaziri 313@yahoo.com or maa@alischool.org